



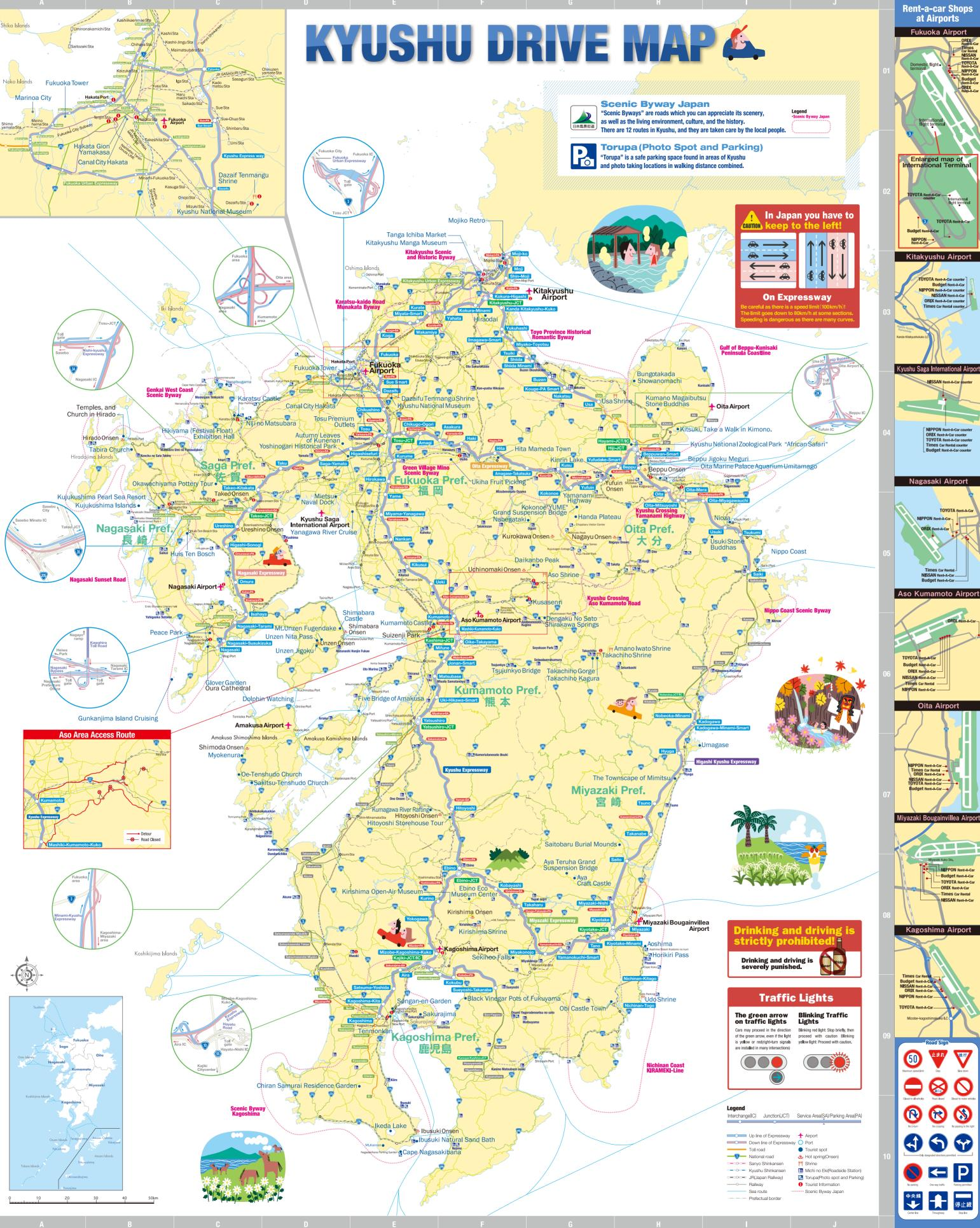
Kyushu District Transport Bureau(MLIT) 2-11-1, Hakataeki-higashi, Hakata-ku, Fukuoka. 812-0013. Japar Tel: +81-92-472-2335 Fax: +81-92-472-233 URL :http://wwwtb.mlit.go.jp/kyushu/ Kyushu Tourism Promotion Organization TF Denki Bida, Kyosokan, 2-1-82 Watanabe-dori, Chuo-ku, Fukuoka 810-0004 Japan Tel: +81-92-751-2943 Fax: +81-92-751-2944 E-mail: qtp@welcomekyushu.jp URL : http://www.welcomekyushu

1 Tourist Information Offices with English Speaking Staff

2017.10

Area/Prefecture	Name/Tel		Hours	Catego
Fukuoka/Fukuoka	ACROS Fukuoka Cultural Information Center Tel: +81-92-725-9100	MAP B-01	10:00-18:00 (Closed Dec. 29-Jan. 3) Volunteer interpreter 11:00-17:00	2
	Fukuoka Airport Information Tel: +81-92-621-0303	MAP D-02	7:00- 21:30 (Or until arrival of last flight)	3
	Fukuoka City Tourist Information (Hakata Station) Tel: +81-92-431-3003	MAP C-02	8:00-21:00	3
	Fukuoka City Tourist Information (Tenjin) Tel: +81-92-751-6904	MAP B-02	9:30-19:00 (Closed Dec. 31 and Jan. 1)	3
	Hakata Port International Terminal Information Tel:+81-92-283-8808	MAP B-01	7:30-18:00	2
	Kyushu Tourist Information Center Fukuoka Tel: +81-92-731-7711	MAP B-02	9:00-19:00 (Closed Dec.31-Jan.3)	3
Dazaifu/Fukuoka	Dazaifu City Tourist Information Center Tel: +81-92-925-1880	MAP E-04	9:00-17:00	1
	Dazaifu Ha li Tel: +81-92-918-8700	MAP E-04	10:00-18:00 (Closed on Wed. When Wed. is a national holiday, closed the following day. Closed Dec. 26-31)	1
Kitakyushu/Fukuoka	Kitakyushu City Tourist Information Corner Tel: +81-93-541-4189	MAP F-03	9:00-18:00 (Closed Jan. 1 and 2)	2
	Tourist Information Center (Kitakyushu Airport) Tel: +81-93-541-4151	MAP G-03	7:30-21:30	1
	Tourist Information Center (Kokura Station) Tel: +81=93=541=4151	MAP F-03	9:00-19:00	2
	Mojiko Station Tourist Information Center Tel: +81-93-321-6110	MAP F-03	9:00- 18:00 (Closed Dec. 29-Jan. 1)	1
Ukiha/Fukuoka	Michi-no-Eki Ukiha Guide Center Tel: +81-943-77-5611	MAP F-04	9:00-17:00	1
Arita Saga	KILN ARITA Tourist Information Tel: +81-955-42-4052	MAP C-05	9:00-17:00	2
Tosu/Saga	Shin-Tosu Station Tourist Information Center Tel: +81-942-85-8108	MAP E-04	9:00-18:00	1
Karatsu/Saga	Karatsu Station Tourist Information Tel: +81-955-72-4963	MAP C-04	9:00-18:00 (Closed Jan.1)	1
Kashima/Saga	Michi-no-Eki Kashima Tel: +81-954-63-1768	MAP D-05	9:00-17:30(Closed Jan.1)	1
Nagasaki/Nagasaki	Nagasaki City Tourist Information Tel: +81-95-823-3631	MAP C-06	8:00-20:00	2
Sasebo/Nagasaki	Sasebo Sightseeing Information Center Tel: +81-956-22-6630	MAP B-05	9:00-18:00	2
Omura/Nagasaki	Nagasaki Airport Information Desk Tel: +81-957-52-5555	MAP C-05	7:00-21:50	2
Kumamoto/Kumamoto	Tourist Information Center (Sakuranobaba Johsaien Tourist Information Desk) Tel: +81-96-322-5060	MAP E-06	9:00-17:30 (closed Dec. 30-31)	2
	Kumamoto Station Travel Information Tel: +81-96-352-3743	MAP E-06	Shirakawa (East) Gate 8:30–19:00 Shinkansen (West) Gate 8:00–19:00	2
Aso/Kumamoto	ASO Information Center (JR Aso Station) Tel: +81-967-34-1600	MAP G-05	9:00-18:00	2
	Aso Volcano Museum Tel: +81-967-34-2111	MAP G-05	9:00-17:00 Closed fewdays for maintenance in winter	2
	Aso Kumamoto Airport Information Counter Tel: +81-96-232-2810	MAP F-05	6:30-21:30	2
	Michi-no-Eki Aso Tel: +81-967-35-5088	MAP G-05	9:00-18:00	2
0ita/0ita	Oita City Tourist Information Center Tel: +81-97-532-0723	MAP H-04	8:30-19:00(Closed Dec. 31- Jan. 2)	2
Beppu/Oita	Beppu Foreign Tourist Information Office Tel: +81-977-21-6220	MAP H-04	8:40-17:00	2
Miyazaki/Miyazaki	Miyazaki Airport Information	MAP H-08	7:00-21:00	1
	Tel: +81-985-51-5111 Miyazaki City Tourism Information Center (Inside JR Miyazaki Station		9:00-18:00(Closed Jan. 1 and 2)	2
Takachiho/Miyazaki	Machinaka Tourist Information (Takachiho Town)	MAP G-06	8:30-17:15	2
Kagoshima/Kagoshima	Tel: +81-982-72-3031 Kagoshima-Chuo Station Tourist Information Center	MAP E-09	8:00-20:00	2
	Tel: +81-99-253-2500 Kagoshima Prefectural Visitors Bureau	MAP E-09	8:30-17:15	1
Kirishima/Kagoshima	Tel: +81-99-223-5771 Kagoshima Airport Information	MAP F-08	(Closed Sat., Sun., national holidays, and Dec. 29-Jan.3) 6:30-21:40	2
Satsumasendai/ Kagoshima	Tel:+81-995-58-4133 Michi-no-Eki Hiwaki Tel:+81-996-38-2506	MAP D-08	8:00-17:30 «Closed on New Years day, 1st and 3rdWednesday(Jan. Feb. Jun. Jul. Sep.), 3rd Wednesday(Mar. Apr. May. Aug. Oct. Nov. Dec.)	1

Please see the link below for foreign tourist information center. http://www.into.go.jp/ => http://www.into.go.jp/arrange/travel/guide/voffice.php



\Rightarrow How to Rent a Car

Reservation

Internet Reservation

visit the business office and fill in the required documents.





Telephone Reservation all the rental car company and make a reservation by appointing the rental period. On the day you rent the car,

International Driver's License

(The conditions below are applicable only 1 year within the entry to Japan en driving a car in Japan, you need a driver's license issued from countries contracting with the Geneva Convention (1949). [You may NOT drive in Japan with International Driver's License issued by countries contracting with the Paris Convention (1926), Washington Convention (1943), and Vienna Convention (1968).] LICENSE Taiwanese Driver's Licenses are valid for one year from date of issue. If you have a Taiwanese Driver's License, you may drive in Japan only if you have the actual driver's



license, and a translated document by the embasy, the consultate, or JAF (Japan Automobile Federation or Association of East Asian Relations for Taiwan). When license, and a translated document by the embassy, the consulate, or JAF (Japan renting a car, you need to present either of the above and your passport.

Payment

Make a payment by Japanese yen or credit card when renting cars at the business office.Return your car with a full gas tank. (There are some companies which accept the settlement of gas fee if in case you fail to fill the gas before returning car. Be sure to check in advance.)In case you cannot return your car by the due date, be sure to contact the business office as soon as possible. Pay the exceeding charge when you return the car.

Gas Station

There are two types of gas stations: self-service and staff-service. When using self-service stations, navigate the touch panel of the machine accordingly, fill tank, and confirm payment. Especially when using self-service gas stations, please be careful not to fill your car with the wrong type of fuel.

Car Type

Minivan, Wagon

Compact Car

Medium-sized Car Recommended Number of Passengers

> Recommended Number of Passengers 6 -Recommended Number of Passengers

Insurance/Compensation system

Apply for voluntary insurance established by each rental car company to provide against an accident. Its contents av vary according to companies, so please be sure to check before renting cars. The below is one of the examples, Bodily Injury Liability Insurance Unlimited per person (including the waiver for compulsory automobile liability insurance) Property Damage Liability Insurance Unlimited per accident (copayment of 50,000 yen)

Vehicle Damage Liability Insurance Up to vehicle's current cost per accident (copayment of 50,000 yen, for buses and large trucks 100,000 yer

Physical Injury Liability Insurance Up to 30,000,000 yen per person * *1 For injuries of passengers caused by vehicle accidents (including death and aftereffects), amount of damage is compensation ardless of the driver's fault determination. (Up to 30,000,000 yer; amount of damage is calculated according to the criteri

esignated by the insurance contract.) *Damage which exceeds the copayment and/or limit of liability will be borne by the customer. *In case of accidents with reasons in which insurance money of the insurance contract cannot be paid, the fee will not be

Non Operation Charge (NOC)

nsated. Moreover, there are cases in which compensation cannot be received without an accident re

If in case there is a need for repair or cleaning of the vehicle due to an accident, robbery, damage, or staining, there is a need to pay the compensation for business interruption. Please be careful that this fee will apply at all times regardless of the application of the collision damage waiver. (There is a need to bear this cost at all times whether it be a self-inflicted accident, hit-and-run accident, or accident caused by the fault of the other driver.) a) In case the vehicle was drivable and returned to the branch office scheduled: 20,000 yen b) In case the vehicle was not drivable, and was not returned to the branch office scheduled: 50,000 yen. In case the vehicle was not returned to the branch office (parking on the street, etc.), 50,000 yen will apply.

E Illegal Parking

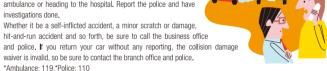
Parking is prohibited on most of the public roads in Japan. Park your car at parking areas with a P sign, or other parking lots where parking is allowed. If in case of illegal parking, the police will post a yellow caution note on Ir front glass window. Please be sure to return your car after reporting to the nearest police station and taking the required procedures (payment of penalty fee). I if in case you return the car without taking the measures equired, there is a possibility you must pay a deposit (between 25,000 yen to 30,000 yen). Please be careful in

Coin Parking

In Japan, parking in a coin parking area is common. You can park 30-40min for 100 yen (May cost more ir some areas such as busy districts). Since it is automatic (unmanned), please pay the parking fee according to the directions displayed on the touch panel, and start your car after making sure the lock is unlocked.

Example 7 Accidents/Breakdown

In case you have caused an accident by running into a car, person, or property, please call the rental car company's business office first in case someone is injured, take required measures such as calling the ambulance or heading to the hospital. Report the police and have Whether it be a self-inflicted accident, a minor scratch or damage, hit-and-run accident and so forth, be sure to call the business office



Returning a Vehicle Briefly report on abnormalities and troubles to branch office staff. Have them check for scratches and other damages before returning vehicle.

ETC Card

*Ambulance: 119,*Police: 110

ETC cards are used when riding the expressway. You may receive discounts on the toll road and pass through the toll gate for ETC vehicles without having to stop at the toll booth. Insert it on the device located near the glove compartment. Some rental car companies rent ETC cards. In case you request for an ETC card rental. please note that during the reservation.

Car Navigation System

When you input the telephone number or facility name of the destination, it will guide you the route to the destination by map and voice guidance. Some rental car companies provide English, Chinese, or Korean voice guidance and English display menu GPS navigation systems. Please check its availability on the list, and note that during the reservation.




Michi no Eki"

"Michi no Eki" is a public facility established along the national road as a resting place for drivers and as a base of exchange for the local people. It provides 24-hour parking, bathroom, and road information. There are also "Michi no Eki with English Guide Fukuoka Prefecture Eki" with local specialty shops to sell goods and bento boxes using local Saga Prefecture Nagasaki Prefecture products, restaurants, hot spring,

buffet, and cafeteria. Kagoshima Prefecture Oita Prefecture Miyazaki Prefecture







 0940-62-2715
 MAP

 0947-647-7039
 MAP

 0944-75-2150
 MAP

 0954-45-600
 MAP

 0954-45-600
 MAP

 0966-32-411
 MAP

 0966-32-411
 MAP

 0966-32-411
 MAP

 0966-61-7300
 MAP

 0967-67-3010
 MAP

 0967-63-3031
 MAP

 0967-63-3333
 MAP

 0973-62-3630
 MAP

 0984-35-333
 MAP

 0984-35-333
 MAP

 0984-35-333
 MAP

 0984-35-333
 MAP

 0986-79-1900
 MAP

0969-53-1565 0968-86-3100 0966-37-2301 0967-43-0880 0966-41-7300 0964-46-4111 0967-67-3010 0964-27-1788 0972-46-5951 0972-46-5951 0972-46-5951 0974-75-3111 0974-75-3111 0994-43-0305 099-434-2237 Oita Prefecture Michi no Eki Yayoi Michi no Eki Nagayu Onsen Michi no Eki Nagayu Unisen Michi no Eki Nyuga Michi no Eki Yupal Nojiri Michi no Eki Kiire Michi no Eki Kiire Michi no Eki Sumi Yagorodensetsu no sato Michi ne Eki Tarumizu Miyazaki Prefecture



